

Brand Guidelines Version 1.0

Contents


You can access all the guidelines from this page. Click or tap a section or specific page to start.

Introduction	03
D. C. 1	0/
Defining our brand	04
Who we are	05
Our brand identity	06
Our logo	07
Logo clearspace	08
Logo minimum size	09
Usage on backgrounds	10
One-colour use	11
Additional logo versions	12
Logo misuse	13
Core colours	14
Use of colour	15
Typography	16
Type specimen	17
Photography and video	18
Image examples	19
Cropping images	22
Graphic device	23
Our icon system	24
Creating new icons	25
Our tone of voice	26
Messaging overview	28
Accessibility	29
Brand in action	31
Di di di di di di	31

Introduction

In these guidelines we outline the building blocks of our brand, including what we stand for, what sets us apart, why we choose the words we choose, and how we have decided to show up in the world.

These guidelines are broken down into three sections. Defining our brand, our brand identity and brand in action. Great brands are built through the consistent delivery of the brand messages through all touchpoints – a strong, unified message reinforces not only who we are and why we exist, it also drives recognition, trust, success, and of course ultimately: business growth. This document is a guide to how we visually communicate the Peacock brands.



Section 1.0 Defining our brand

Who we are

We are a healthcare solutions business and we have a clear purpose to enhance quality of life. We are driven by ensuring our patients are always at the heart of everything we do.

Our mission is to treat more patients, better. By providing life changing healthcare solutions; in the right place, at the right time.

Our purpose is to enhance quality of life.

Our values and behaviours allow us to set the right tone for our business:

- We believe people matter
- We say we can rather than we can't
- We find solutions not problems
- We listen, learn and act
- We do what we say
- We have fun

Section 2.0 Our brand identity

Our logo

The Peacock family of logos act as visual shorthand for all we stand for. It is simple, assured and modern.

Our logos consists of three elements: the icon 'heart', logotype and divisional identifier.

The icon 'heart' represents hands and the concept of support, something which is integral to the way we work. These are balanced by the logotype reflecting Peacocks heritage and expertise.

The primary versions of our logos are shown here. They should be used wherever possible. These three elements should never appear separately. The only exception to this rule is in selected digital uses and merchandise material that has been approved by the brand team.







Logo clearspace

When you place our logo in a design, please make sure you give it room to breathe; we call this "clearspace."

Always leave a clearspace area equal to the x-height of the 'heart' icon.

Our logo is a valuable asset that must be treated with care. Always use the approved electronic artwork and never adapt, manipulate or recreate the logo.



For the full set of logo assets, please click the download folder.



Logo minimum size

We want people to see our family of logos clearly across all our communications. To make sure it's visible to everyone, we have a minimum size for print and digital formats.

There will be occasional exceptions, such as merchandise and stationery, but please stick to the minimum sizes wherever possible.

Digital: Minimum width 170 px. Print: Minimum width 60 mm.



170 px/60 mm minimum size

Usage on backgrounds

The full-colour logos should be used only on white, black, or blue coloured backgrounds.

Avoid using full-colour logos on photographs unless the logo sits on a dark or light area of the image.







One-colour use

The one-colour logo should be used only on photographs and colour backgrounds within the Peacocks colour palette.

The one-colour logo should only be used in white, black or blue colourways.

If using a blue background, we prefer to use the full-colour logo. However, if design limitations conflict with this, then the logo should appear in white on blue.



Additional logo versions

'Heart' icon

The 'heart' icon is a simpler version of the logo and should only be used for social media profiles, favicon and when the full logo can't be used.

Mono versions

Use only when colour production isn't an option or available.















Logo misuse

Our logo is central to our brand, so please take care when you use it. Here you'll find some things to avoid.





Never use the logo at an angle other than horizontal.



Don't alter the colour palette of

any of our logos.







Don't rearrange the logomark and/or icon.

Don't squash, stretch or distort the dimensions of the logo.









Don't use the logomark without the icon.

Don't use drop shadows or any other effects.

Core colours

Our primary colours help give our brands their distinctiveness. The colour palette has been developed to add vibrancy to all our communications. White should also be used to keep the tone inviting and open.

These colours are always used in their 100% solid form and never as tints.

C:100 M:90 Y:40 K:35 R:11 G:37 B:81 #0b2551 PANTONE: 2768 C

C:0 M:68 Y:100 K:0 R:237 G:107 B:6 #ec6a05

PANTONE: 1505 C

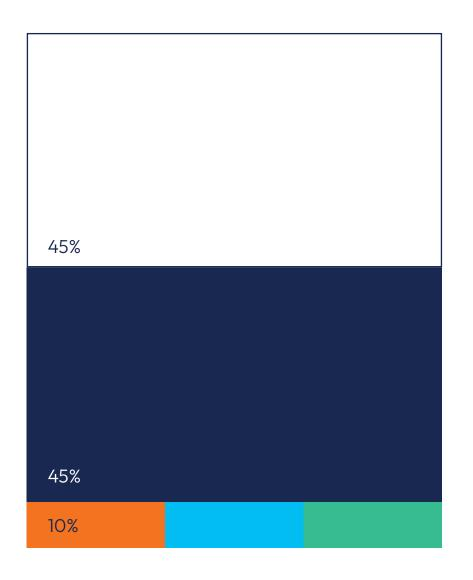
C:75 M:0 Y:0 K:0 R:0 G:182 B:237 #00b5ec PANTONE: Process Cyan C

C:68 M:0 Y:56 K:0 R:25 G:210 B:150 #19d296

PANTONE: 3395 C

Use of colour

The percentage proportions shown here are a general guide to the use of primary colours on applications. Remember to include plenty of white space on layouts to allow the content to breathe.



Typography

Our typography is an integral part of our brand. Outfit is used as our primary typeface as it is available in a range of weights, appropriate for uses across different channels.

This enables our brand to maintain a consistent voice in all our communications.

Outfit is available from Google fonts. Always use Outfit or, if that is not available, Arial.

The default type size for all printed material aimed at a general audience is 10pt.

SemiBold

SemiBold is used for titles and headings

Regular

Regular is used for body copy and bold body copy



Type specimen

H1 - Outfit SemiBold, 36/38

Your progress is our passion

H2 - Outfit SemiBold, 24/26

Our patients are at the heart of everything we do

If we work together as one team anything is possible and we can achieve great things

H4 - Outfit Regular, 12/14 Who are we

B1 - Outfit Light, 10/12

Established in 1903, Peacocks Medical Group has been supplying medical equipment and services for almost 120 years across the UK

Photography and video

To reinforce the user-centric, accessible nature of our brand and business, we use a strong photography and video style that is grounded in reality. It is centred around those who work with, and benefit from, Peacocks. It captures these people living their daily lives.

Images in this document are for reference only

Content

Our brand photography has a reportage, natural feel. Whether you are sourcing stock imagery and footage, capturing your own pictures or briefing a photographer, make sure you follow the guidelines for both content and style. All imagery should show how we are "Transforming patients life's everyday".

Style

All photography and videography should follow three simple principles to achieve a consistent style.

- Be shot in natural, available light, avoiding direct sunshine or bright synthetic light.
- Appear natural and unposed.
- Contain colours that are calm and composed, without feeling curated.
 Aim for desaturated or muted tones.

Image examples (lifestyle)


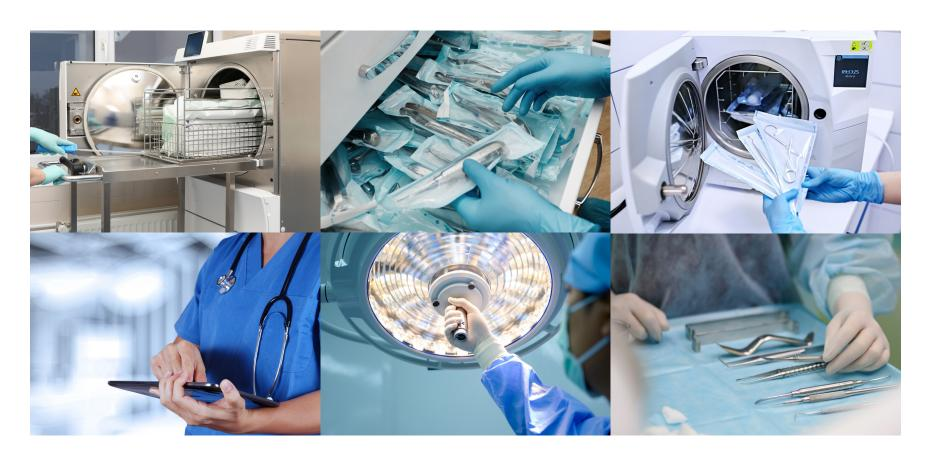


Image examples (products/services)



Image examples (surgical + medical)



Cropping images

An image will be more effective and have greater impact when it is appropriately scaled and cropped using the graphic device.




Original



Cropped

Graphic device


We use graphic devices to further strengthen our identity and create striking communications. The device can help you to create visuals that vary in their style in order to appeal to different audiences but remain in line with our brand.







Our icons play an important role in our visual identity. They illustrate topics, ideas and objects in a shorthand. We use them to convey information quickly. They are never used just for decoration.





Creating new icons

To create a consistent look, we construct all our icons to the same dimension and from the same basic elements.

Square art-board

We always draw our icons on a square artboard to ensure proportions are similar.

Margins

We always use margins that are 10% of the art-board width.

Line weight

We use a consistent line weight that is 4% of the art-board width.

Style

Our icons are drawn with lines only.



Our tone of voice

Whether we're describing solutions, writing brochures and online insights, or tweeting, our tone of voice is one of our most important tools.

Our words capture our brand personality. Our content shouldn't be overly formal, boring, boastful or corporate.

We are humans, speaking to humans.

Best practice

Use this guidance when you're writing content that will represent our brand:

- Clear and simple words and phrases
- Snappy sentences of less than 25 words
- Real-world examples
- Positive language
- Active voice

Our audience wants us to be clear and concise. Try to get to the point as quickly and easily as possible. For example, we wouldn't say, "the staff will be able to assist you in choosing" — we'd just say "we can help you choose".

Our tone of voice

- Helpful and purposeful
- Expert and trustworthy
- Clear and informed
- Insightful and knowledgeable
- Authentic and engaged
- Confident (never cocky)
- Clear, concise and human
- Caring and compassionate

Why tone of voice matters

Like any commercial organisation, we are competing. So, we need to be clear about what makes us different from others and, importantly, we need to be able to communicate this.

Messaging overview

Our brand messaging outlines "what" we are trying to communicate, and how we communicate it. It acts as a framework on which to base all of our external communications.

Three of the most important components of a messaging framework are a clear understanding of target audience, positioning statement and a well defined brand promise.



Accessibility

Accessible design

The following guidance is offered as best practice. You should follow this advice as far as is practical to ensure that your communications are inclusive and accessible to the widest possible audience.

Typeface and type size

Always use Outfit or, if that is not available, Arial. The default type size for all printed material aimed at a general audience is 10pt. This includes text in tables and footnotes. If content is aimed specifically at people with a visual impairment, or older people, you should use a minimum type size of 14pt. Take account of how the size looks (some typefaces appear larger than others at the same point size).

Type style

Avoid italics and excessive use of capital letters in body copy, as these letter forms affect the outline shape of words and are more difficult to read. Avoid underlining as it impedes legibility. This includes web addresses – it is better to highlight them in bold or a different colour.

Reversing out text

Do not reverse out text on photographs or patterned backgrounds. Reverse out text only if the background is plain and provides adequate contrast, and only use regular or semi-bold type that can be read clearly against the background.

Leading

Allow adequate leading (line spacing). For body copy, add a minimum of 2pt leading to the type point size (e.g. 12pt type should have 14pt leading). Increase the leading for larger type sizes. Lines of text should never touch each other.

Accessibility

Letter spacing

Ensure adequate, even spacing between letters. Letters should never appear to touch. Kerning (adjusting the space between two letters) can cause legibility problems for people with less-than-perfect eyesight.

Word spacing and justification

Keep word spacing even. Do not condense or stretch lines of type to fit a particular material. Avoid justified text. Type ranged left is easier to read than justified type.

Line length

Avoid very long lines of type. Around 70 characters per line, inclusive of spaces, is acceptable.

Layout

Keep layouts clean and logical – do not allow pages to become too busy. Break text into short paragraphs with adequate space between and around them. Break up longer text with plenty of helpful headings.

Columns

Allow adequate space between columns, and use rules to separate columns if they must be close together. Generally speaking, it is advisable not to use designs with uneven column widths (unless the distinction is very clear).

Text with pictures

Make sure there is a clear area for text when running type over or around illustrations and photos. Where possible, use bold images in preference to indistinct or very busy ones.

Section 3.0 Brand in action

Building signage



Business Cards









Gary Cooper Operations Director

E: gary@peacocksgroup.com T: +44 (0) 191 276 9600 M: +44 (0) 7790 578 002

Benfield Business Park Benfield Road Newcastle upon Tyne NE6 4NQ

peacocksgroup.com



David Stevens Managing Director

E: david@peacocksgroup.com T: +44 (0) 191 276 9600 M: +44 (0) 7919 627 141

Benfield Business Park Benfield Road Newcastle upon Tyne NE6 4NQ

peacocksgroup.com



Chris Peacock CEO

E: chris@peacocksgroup.com T: +44 (0) 191 276 9600 M: +44 (0) 07967 185 464

Benfield Business Park Benfield Road Newcastle upon Tyne NE6 4NQ

peacocksgroup.com

Access card



Email signature

Dear Example

On re nienisi sum venit venis quatur sundi ipis simi, alit quatus di velenec tatiam re rem ipienia quaestrum imc diant ut ligendit apicid modisit expliqu ossiminus maio cusdae pelicto et, od mo etur. Pelentem sum qui adistir

Ti tem qui coris est, in cum il ma quae nobis aut volum fonsa volo officim usam ut faceper ibereiur, eaqui volc Pudis minum quaecus ex enia volorum arum que vel is licipictatus aut que nimaiorem repra voluptat.

Gary CooperOperations Director



T: +44 (0) 191 276 9600 M: +44 (0) 7790 578 002 peacocksgroup.com

LinkedIn | Twitter | Instagram | Facebook

Benfield Business Park, Benfield Road, Newcastle upo

Peacocks Medical Group Limited is a company registered in England and Wales ${\bf r}$

Dear Example

On re nienisi sum venit venis quatur sundi ipis simi, aliti quatus di velenec tatiam re rem ipienia quaestrum imc diant ut ligendit apicid modisit expliqu ossiminus maio cusdae pelicto et, od mo etur. Pelentem sum qui adistic

Ti tem qui coris est, in cum il ma quae nobis aut volum i fonsa volo officim usam ut faceper ibereiur, eaqui volo Pudis minum quaecus ex enia volorum arum que vel is licipictatus aut que nimaiorem repra voluptat.

Chris Peacock

CFO



T: +44 (0) 191 276 9600 M: +44 (0) 7967 185 464 peacocksgroup.com

LinkedIn | Twitter | Instagram | Facebook

Benfield Business Park, Benfield Road, Newcastle upor

Peacocks Medical Group Limited is a company registered in England and Wales \boldsymbol{n}

Dear Example

On re nienisi sum venit venis quatur sundi ipis simi, alit quodita pro coreprovid quatus di velenec tatiam re rem ipienia quaestrum imaxime ntibusd aerias diant ut ligendit apicid modisit expliqu ossiminus maio tet officillibus qui ide cusdae pelicto et, od mo etur. Pelentem sum qui adistia sperum fuga.

Ti tem qui coris est, in cum il ma quae nobis aut volum repudis remporepe fonsa volo officim usam ut faceper ibereiur, eaqui volorep eliquia nobit, abo. Pudis minum quaecus ex enia volorum arum que vel is volorum ut parchiliae licipictatus aut que nimaiorem repra voluptat.

David Stevens

Managing Director



T: +44 (0) 191 276 9600 M: +44 (0) 7919 627 141 peacocksgroup.com

LinkedIn | Twitter | Instagram | Facebook

Benfield Business Park, Benfield Road, Newcastle upon Tyne NE6 4NQ

Peacocks Medical Group Limited is a company registered in England and Wales number 00560972

Letterhead and Compliment Slip



Alana Jones
JUMP UP
Milburn House
Dean Street
Newcastle upon Tyne
NE1 ILE

Wednesday 23 November 2022

Dear Sir/Madan

Harum vel mi, namus et odia sim duci te rempore stiscit aturit molorec taquam simus, eatet molorrum facestio molest, qui quam dolent velenturio imillor umquam ratiuscime por aut quam ut erat.

Illab invellessi sinum quam, ident lat resequibus eium hit quae. Ad ut ipit, con con resequi untio. Nequis quamendae rempero officatur? Tur? Dio beaquam sin net et distita idemperibus illibusam autem autet lab isto etur, soluptat qui vel maioration etur, soluptae dus, odiciis hectur?

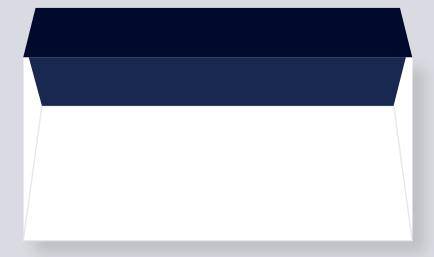
lbusape ligenist re omnit facit at arum aut aut que expel invero et veliquas assi temque eateniasit enimusc iissintiur aut qui as mo mi, quaestor aci blabo. Ibusdaest, omnihilibus sam, que laudae dolorectur rem lam, omnimus.

Ehenis et, conseni modionsequos ut autes ipsum ra voluptae dolupta testrum nos aspelit quati blam lam et quas eture, et aut experehent repelia commien discimu saperum ipicim dem quae nobis dollitatur moloreium, estinit pra vellor sum voluptam et porem. Dolupta ipiet volupta des aut eaque veritati illendus, totam is exceatas doluptur susdande dicatatquae seque comnim inveri core essi nimet adio odicaturepta dolor moluptasimil.

Kind regards,


David Stevens

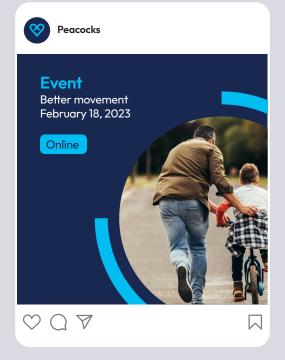
Benfield Business Park, Benfield Road, Newcastle upon Tyne NE6 4NQ | 0191276 9600 | info@peacocksgroup.com | peacocksgroup.com | Peacocks Medical Group Limited is a company registered in England and Wales number 00560972






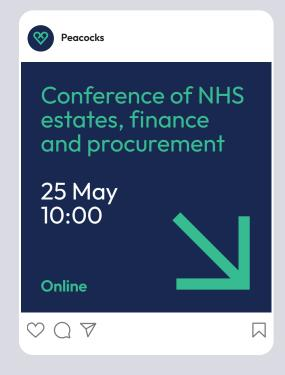
Social media examples







Social media examples - No images








Presentation templates





Longer header here lorem ipsum dolor sit amet consectetur adipiscing elit sed do eiusmod tempor

- · Bullets here lorem ipsum dolor sit amet
- · Consectetur adipiscing elit, sed do eiusmod
- · Tempor incididunt ut labore et dolore magna
- · Ut enim ad minim veniam, quis nostrud
- · Exercitation ullamco laboris nisi ut aliquip
- · Commodo consequat duis aute irure dolor
- · In reprehenderit in voluptate velit esse cillum
- · Dolore eu fugiat nulla pariatur. excepteur sint

Document title in footer here

peacocksgroup.com

Header here

Body text here lorem ipsum dolor sit amet, consectetur adipiscing elit, sed do eiusmod tempor incididunt ut labore et dolore magna aliqua. Ut enim ad minim veniam, quis nostrud exercitation ullamco laboris nisi ut aliquip ex ea commodo consequat. Duis aute irure dolor in reprehenderit in voluptate velit esse cillum dolore eu fugiat nulla pariatur. Excepteur sint occaecat cupidatat non provident.

Document title in footer here



peacocksgroup.co



PPT templates can be downloaded from the intranet. The default font to use is Arial.

Case study template





Outcome Harchil magnis rerferum im aut ium volesto ea con rae exeribus imus. Rit vellest excessit omni que verum et dolupta tiuntibus et as magnit quias eicia ipitis porum faccum es disint, sit, nonemqu ibusani mporemporia alicia soloraeptae lab il et maio. Lam, omni comnistem seque voluptas adis etur? Ugiaest, cullumq uatatectium fuga. Nam aug etusam accum rae. Seguatius, que porpores ipsa volupta seauisi mpeditas res as magnient quo tes ut dellatus, sus serum rerspid et illa quo tem venda seque net, sam, auam et aut autenis ea et liam, odit, sunt estisauamus eatusci od auis et omnihilit, nullia serumque remporp orrumque nullectiasit mosanis expliqui te conest et officitat velectecte mi, as atiorio nseris ut archil inclusa ndaeri qui offic tem adignatis quam ut poreprae pra iur? lheatio psectissimin cus et eum quis mos voles doluntur siminctet eatemporum verrovid et que parumetur asped que natia aciusdam. sime del incienda cones nos et voluntati inicatem et modit, que suntore premat idunt faccuma viduci ommo endem aut aviatau atauatin rem. Ehendam lameturemaui temolupture conserum. "Vellest excessit omni que verum Harchil magnis rerferum im aut ium volesto ea con. Rit vellest excessit omni que verum et." Carla Jones - Head of Orthotics Peacocks Medical Group For more information **Peacocks** E: info@peacocksgroup.com T: 0191 276 9600 peacocksgroup.com

Banners





Questions?

For any brand enquiries contact: marketing@peacocksgroup.com